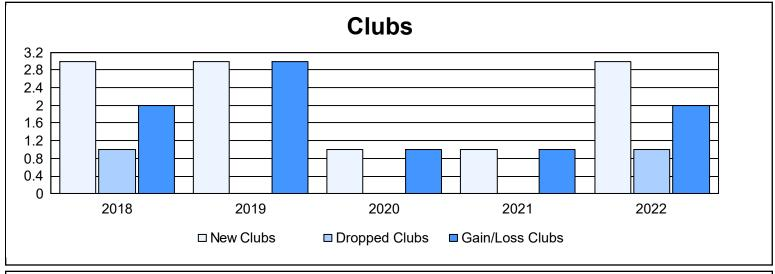
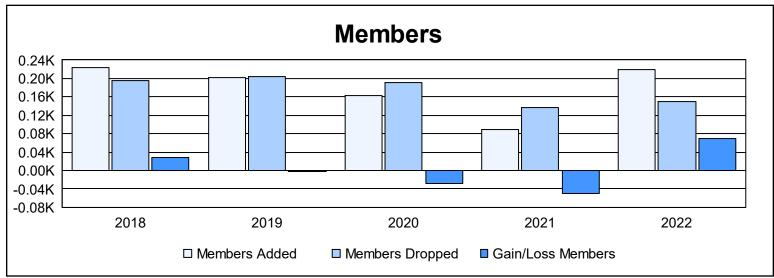
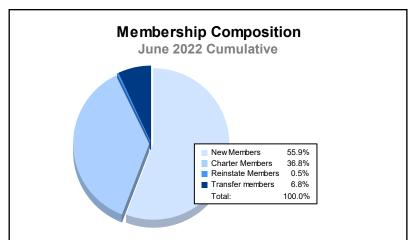
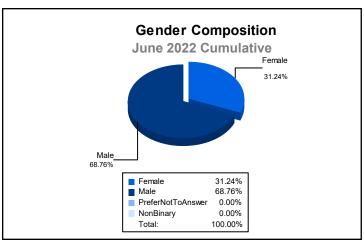
District 108IA2 As of June 2022 Cumulative

Year	New Clubs	Dropped Clubs	Gain/ Loss Clubs	New Members	Charter Members	Reinstate Members	Transfer Members	Total Member Added	Total Members Dropped	Gain/ Loss Members
2017-2018	3	1	2	116	79	4	25	224	195	29
2018-2019	3	0	3	94	93	5	10	202	204	-2
2019-2020	1	0	1	110	33	2	17	162	191	-29
2020-2021	1	0	1	55	22	4	7	88	137	-49
2021-2022	3	1	2	123	81	1	15	220	150	70
Average	2	0	2	100	62	3	15	179	175	4









MBR0065 Page 2 of 2 10/11/2022 7:46:06AM